# **Optimizing Interventions via Offline Policy Evaluation: Studies in Citizen Science**

Avi Segal and Kobi Gal

Ben-Gurion University of the Negev, Israel

**Ece Kamar** and **Eric Horvitz** Microsoft Research, Redmond WA

# Grant Miller

University of Oxford, U.K.

#### Abstract

Volunteers who help with online crowdsourcing such as citizen science tasks typically make only a few contributions before exiting. We propose a computational approach for increasing users' engagement in such settings that is based on optimizing policies for displaying motivational messages to users. The approach, which we refer to as Trajectory Corrected Intervention (TCI), reasons about the tradeoff between the long-term influence of engagement messages on participants' contributions and the potential risk of disrupting their current work. We combine model-based reinforcement learning with off-line policy evaluation to generate intervention policies, without relying on a fixed representation of the domain. TCI works iteratively to learn the best representation from a set of random intervention trials and to generate candidate intervention policies. It is able to refine selected policies off-line by exploiting the fact that users can only be interrupted once per session. We implemented TCI in the wild with Galaxy Zoo, one of the largest citizen science platforms on the web. We found that TCI was able to outperform the state-of-the-art intervention policy for this domain, and significantly increased the contributions of thousands of users. This work demonstrates the benefit of combining traditional AI planning with off-line policy methods to generate intelligent intervention strategies.

# Introduction

Volunteer-based crowdsourcing has been harnessed to engage thousands of people in solving challenges online. Examples include citizen science applications like Foldit (Khatib *et al.* 2011), e-bird (Sullivan *et al.* 2009) and Zooniverse (Simpson *et al.* 2014), as well as question and answer sites like stack overflow (Anderson *et al.* 2012). A large majority of people coming to these sites only make a few contributions before leaving (Preece and Shneiderman 2009; Varshney 2012). We address the challenge of engagement in such systems through adaptive interventions, aimed at unlocking additional value that would come with more sustained contributions (Eveleigh *et al.* 2014; Segal *et al.* 2015). We show the value of generating interventional policies based on joining model-based reinforcement learning with offline policy evaluation. We formalize the task of computing effective interventional policies as a problem in sequential decision making under uncertainty, where an agent can choose whether to generate one of several possible motivational messages to users at a given point in time. Interventions are associated with a cost of interruption that can interfere with the user's work (Horvitz *et al.* 1999). Thus, the agent needs to manage the tradeoff between intervening at a current state versus waiting to collect more information and taking the risk that the user will disengage from the system. The agent also needs to balance the long-term benefits and short-term disruptions associated with different intervention actions.

The online nature and quick turnaround of individual users in volunteer-based crowdsourcing poses new challenges for optimizing intervention decisions. We do not know the dynamics governing people's online behavior and their responses to potential interventions. However, efforts to learn a good policy online by performing experiments via interventions may disrupt the work of volunteers and contribute to early disengagement.

We address these challenges by applying a combination of techniques from model-based reinforcement learning and offline policy evaluation on historical data collected previously from trials with random interventions. We search iteratively for a representation that succinctly maps histories to states. We build on previous efforts that have used offline policy evaluation to compute non-biased estimates of the value of a given policy using an existing set of random trials (Precup 2000; Mandel *et al.* 2014). We show with experiments that traditional uses of importance sampling can be arbitrarily noisy when applied to human interaction data. We extend these approaches by providing an offline methodology for correcting candidate policies, under the constraint that users can be interrupted only once during a session in order to bound the potential disruption.

Our approach, called Trajectory Corrected Intervention (TCI), searches iteratively for the representation that leads to the best intervention policy. For any candidate representation, TCI builds a corresponding MDP based on a training set taken from past trajectories and solves the MDP to extract a target policy. The resulting target policy is evaluated using importance sampling on a validation set taken from the past trajectories. The search terminates when perturbing the representation does not yield further improvements to the

Copyright © 2018, Association for the Advancement of Artificial Intelligence (www.aaai.org). All rights reserved.

expected value of the policy. The resulting policy is subsequently evaluated in a policy-correction step for each state, on a test set taken from the past trajectories. The correction step exploits the structure of the domain, in which only a single interruption is possible in each session (a limitation dictated by the community leaders), to statistically validate if the action selected by the target policy indeed provides better value than alternatives. This procedure replaces an intervention action with an alternative intervention action (or a decision not to intervene) when the alternative action yields higher value on the trajectory history.

We implemented the TCI approach on Galaxy Zoo, one of the largest citizen science platforms in the world, where volunteers are asked to classify celestial bodies drawn from the massive Sloan Digital Sky Survey (SDSS). Analyses of Galaxy Zoo logs have shown that the vast majority of users leave quickly and make only a few contributions. We examine the value of providing personalized motivational messages aimed at increasing the contributions of users. We consider how best to balance intervening immediately with a motivational message, based on the current state of information about the participant, with waiting to collect additional information and risking the loss of the user.

TCI learned a representation that includes features that summarize users' behavior in the domain, as well as a belief state that measures the probability that the user will disengage from the system. The TCI approach identified a policy of choosing either one of three motivational messages or no intervention at each state. Our experiments, which were performed in the wild on the Galaxy Zoo platform, showed that TCI was able to outperform an earlier myopic approach, by considering the long term effects of the intervention messages. We also found that the policy correction step is critical; the corrected policy achieved significant gains in user productivity when deployed in the live system compared to the target policy generated with a version of TCI without the correction step.

We make three key contributions: First, we provide an end-to-end method for computing optimal intervention policies with application to volunteer-based crowdsourcing. The policies are based on an analysis of past trajectories, and do not rely on a specific representation. Second, we provide a new correction method that can address the errors associated with applying offline policy evaluation to Galaxy Zoo by exploiting the structure of the domain. Third, we show the real-world influence of the methods, by significantly extending the engagement and contributions made by thousands of volunteers in the Galaxy Zoo platform.

## **Related Work**

Our approach builds on prior work in two separate fields of research: modeling and extending engagement in crowdsourcing and off-line policy evaluation in reinforcement learning.

There is a growing interest in methods for motivating users in volunteer based crowsourcing (Eveleigh *et al.* 2014; Jackson *et al.* 2014). We consider several studies of computational approaches for describing and extending user engagement in online communities. Anderson et al. (2013)

used badges to steer behavior towards required goals in question-answer sites. They developed a model of behavioral change that is induced by badges for the stackoverflow site. Their model showed that change in user behavior increases as the badge frontier gets closer, and was able to predict observations about the real-world behavior of user on stackoverflow. In subsequent work, Anderson et. al (2014) performed a large-scale deployment of badges as incentives for engagement in a MOOC, including randomized experiments in which the presentation of badges was varied across subpopulations.

Mao et al. (2013) developed a predictor of the disengagement of participants in Galaxy Zoo. Their study considered different features including statistics about volunteers' characteristics, the tasks they solved, and their history of prior sessions on the system. They demonstrated the effects of different session lengths and window sizes on the accuracy of the predictions about the timing of disengagement.

Segal et al. (2016) studied three different intervention messages on the volunteers of Galaxy Zoo when the messages were timed according to predictions of their disengagement. A controlled study showed that the combination of a motivational message emphasizing the individual contribution of users and its prediction-based timing was able to generate the highest engagement levels from users, when compared to alternative messages that emphasized users' sense of community and relieved their anxiety about making mistakes. The work presented here builds on this line of work and shows that the TCI approach was able to achieve significantly better results than this myopic method, by optimizing the intervention policy over all message types and long term effects.

Other relevant efforts come from the literature on interruption management and retainment modeling. Horvitz et al. (1999) present a decision-theoretic approach to balancing the cost of interruptions with the cost of delay in the transmittal of notifications. Horvitz and Apacible (2003) used machine learning to infer the cost of interrupting users over time given data from their online interactions, calendars and visual and acoustical analyses. Shrot et al. (2009; 2014) used collaborative filtering to predict the cost of interruption by exploiting the similarities between users and used this model to guide an interruption management algorithm. Rosenfeld and Kraus (2016) motivated and persuaded users in argumentative dialog settings using a POMDP based model and machine learning based predictions. Azaria et al. (2014) considered the problem of automatic reward determination for optimizing crowd system goals and presented two algorithms that outperformed strategies developed by human experts.

In offline policy evaluation, a target policy is evaluated using a pre-collected dataset that was generated via execution of a different behavioral policy (Thomas *et al.* 2015; Thomas and Brunskill 2016; Liu *et al.* 2012; Peshkin and Shelton 2002). This approach is common in many settings involving human interactions where it is not possible to probe users online (e.g., patient diagnosis systems and elearning). Many approaches for solving the off-line policy evaluation problem have used sampling techniques to compute the value of target policies. Precup (2000) introduced several importance sampling estimators for the value of a target policy, by weighing samples according to the ratio of the likelihood between the target policy and the behavior policy. Jiang et al. (2015) extended a bandits' approach to estimating values of the target policy. They produced nonbiased estimators of the true policy value that may exhibit lower variance than using traditional importance sampling techniques.

Most relevant to our approach is the work by Mandel et al. (2014; 2016) who used sampling methods for off-line policy evaluation across several candidate representations in educational games. We extend this approach in two ways. First, we provide a search based optimization across representations, focusing on binary representations for continuous features. Second, we introduce a correction mechanism to decrease variance in our generated policies and show its efficacy in a large scale deployment.

Lastly, we consider the optimal stopping literature in statistics, which studies the problem of timing a termination action in order to maximize an expected reward. Our intervention problem has the special structure that a single intervention is possible at a given state. Thus the problem can alternatively be formalized as an optimal stopping problem where the reward for taking an intervention action is uncertain and can be estimated based on trajectories. Tractable algorithms (e.g., threshold-based methods) exist for classes of optimal stopping problems where the world dynamics have a known, well-characterized structure (Peskir and Shiryaev 2006). However, these tractable algorithms are not applicable to human-interaction settings where transitions have an arbitrary form. These problems can then be solved through existing MDP solutions techniques such as dynamic programming (Monahan 1982), which we carry out in this work.

#### **Problem Description and Approach**

We consider a setting with two actors: a user who is repeatedly interacting with a system to complete tasks and who can disengage at any time at will; and an agent that can intervene in real time, presenting messages to the user with the goal of increasing her contributions.

We start by providing definitions that are used in our formalization. A user episode (session) of length T consists of a sequence of agent actions, observations and rewards. At each timestep  $t \in [1, \ldots, T]$  the agent performs an agent action  $a_t$  which consists of one of several possible intervention actions (e.g., generating a motivational message in Galaxy zoo) or a no-op action (no intervention). The user generates an observation  $o_t$  (e.g., classifying a galaxy), and the agent incurs a scalar reward  $r_t$  (e.g., the quality of the classification). The history at timestep t is denoted  $\{(a_1, r_1, o_1), \ldots, (a_t, r_t, o_t)\}$ . An agent can interrupt the user at most once per episode. There exists at most a single timestep i in which  $a_i$  is an intervention action, which consequently influences the rewards and observations in the future time steps.

The overall TCI approach is outlined in Algorithm 1. The input to the TCI process is 1) a domain description *B* that in-

#### Algorithm 1: The TCI Approach

	0 11
	<b>Data:</b> Domain description <i>B</i> , feature set <i>F</i> , past
	trajectories $D = D_{train} \cup D_{val} \cup D_{test}$
	<b>Result:</b> Optimized representation $M$ , Target Policy $\pi_M^*$ .
1	$EV^* \leftarrow 0$
2	repeat
3	$M \leftarrow GetNextRepresentation(B, F)$
4	$\pi_M \leftarrow \arg \max_{\pi} EV[\pi \mid M, D_{train}]$
5	$EV(\pi_M) \leftarrow ComputeVal(\pi_M, D_{val})$
6	if $(EV(\pi_M) > EV^*)$ then
7	$EV^* \leftarrow EV(\pi_M)$
8	$\begin{bmatrix} EV^* \leftarrow EV(\pi_M) \\ \pi'_M \leftarrow \pi_M \end{bmatrix}$
9	until convergence;
10	$\pi_M^* \leftarrow CorrectPolicy(B, \pi_M', D_{test})$
11	<b>return</b> Representation M, Policy $\pi_M^*$

cludes a set of agent actions, user observations and rewards; 2) a set of features F that are aggregations over histories, and used to create the state space; 3) a dataset D of past trajectories that are composed of histories of random agent actions and their observed effect on user behavior in the system. The policy that generated these trajectories is called the "behavioral policy". This data is divided to separate training, validation and testing sets.

The TCI approach consists of three main steps, which we outline below. Step 1 (lines 3- 4) integrates two optimization tasks: finding the optimal representation for the intervention domain, and extracting the best policy given this representation. A representation M is a many-to-one mapping from histories of interactions to states. When M includes the full history, it provides a complete description of the domain, but the size of the representation makes the data too sparse to learn from. Instead, M provides a reduction of the state space to ranges over subsets of the features in F. We detail this step in the next section. We learn an MDP over the representation M given the training set and extract the current target policy  $\pi_M$  (line 4).

Step 2 (line 5) estimates the value of the target policy  $\pi_M$ on the validation set. We iteratively execute Steps 1 and 2 to find the next representation that improves the value of the extracted target policy. The process terminates when successive steps fail to improve the value of the policy for a designated number of iterations. Step 3 (line 10) corrects the policy  $\pi_M$  for errors by comparing its performance to choosing alternative intervention decisions (or a decision not to intervene) at each state. The output of the TCI process is the optimized representation M and its associated target policy  $\pi_M^*$ .

#### **Implementation:** Galaxy Zoo

We now describe how we have applied the TCI approach to Galaxy Zoo. A user session in Galaxy Zoo includes an episode with discrete timesteps from 0 (logging on) and T(inactivity). At each discrete time step  $t \leq T$  the agent chooses an action (whether to generate a motivational message at this timestep, and if so which message). The reward

Туре	Message	
Helpful	Please don't stop just yet. You've been extremely	
	helpful so far. Your votes are really helping us to	
	understand deep mysteries about galaxies.	
Community	Thousands of people are taking part in the project	
	every month. Visit Talk at talk.galaxyzoo.org	
	to discuss the images you see with them.	
Anxiety	We use statistical techniques to get the most	
	from every answer; So, you don't need to worry	
	about being "right". Just tell us what you see.	

Table 1: Intervention messages used in the study.

 $r_t$  at time t is 1 when a user classifies a galaxy and 0 otherwise. The observation at each timestep included 16 features over the user's history and current session (Mao *et al.* 2013). The most informative features were: the number of session counts for the user in the system, the number of completed tasks in the current session, the number of seconds spent in the current session, the number of seconds per session averaged over all sessions, the average dwell time in the current session (i.e., the average number of seconds between two consecutive task submissions by the user).

An additional observation is the probability that the user will disengage within a 5-minute time window, computed using these features. This predictor serves as a proxy for the motivation of the user.

The set of intervention actions for the agent includes three motivational messages displayed in Table 1. These messages directly address motivational issues affecting users' performance in citizen science (Eveleigh *et al.* 2014). The "helpful" type message emphasizes users' contribution to the project, the "community" type message emphasizes the collective nature of the project, and the "anxiety" type message emphasizes the tolerance to individual mistakes. The agent actions also include a fourth action which is a no-op action, deciding not to intervene at the current state.

The trajectory history consists of an expanded version of the dataset of randomized intervention trials collected from the study of Segal et al. (2016). This data is divided into training, validation and test sets as summarized in Table 2. In generating random interventions, the timestep of the motivational messages was drawn uniformly between the limits of 0 (i.e, intervene immediately) and a session length that was sampled from a Poisson distribution that was fit to historical Galaxy Zoo participation rates. Data and accompanying information to this paper can be found at http://tinyurl.com/ztujcvz.

#### **Step 1: Representation and Optimization**

A representation M includes a subset  $\langle f_1 \dots, f_n \rangle$  of N continuous features and corresponding "cutoff" values  $\langle v_1, \dots, v_n \rangle$ . The cutoff values partition the state space into ranges  $\{f_1 > v_1, \dots, f_n > v_n\}$ .

The initial set of features used in the TCI process included the six prominent features mentioned in the previous section, as well as the predicted probability that the user will disen-

	Users	Interventions	Records
Training	2,302	3,265	245,695
Validation	1,722	1,730	114,788
Test	1,281	2,173	119,457

Table 2: Dataset of randomized intervention trials.

gage (which used the entire set of 16 features). We hypothesized that the TCI approach would learn a succinct representation of the domains using a subset of these features while still providing an intervention policy with high value.

The representation M induces an MDP over the state space. To learn the MDP parameters, we use the training set of the trajectory history. The transition function T of the MDP is computed as the expectation over the observed transitions in the training set given representation M.

If a is an intervention action (not a no-op), then the system transitions to the terminal state with probability 1. The reward for an action at a given state  $s_t$  depends on whether the action is an intervention action or a no-op, and whether  $s_t$  is a terminal state.

We now describe how to compute the reward. Let m be all of the episodes that match the state-action pair  $(s_t, a)$ . The reward associated with an intervention action a at time t is

$$R(s_t, a) = 1 + \frac{1}{m} \sum_{i=1}^{m} R_i$$
(1)

where  $R_i = \sum_{k=t_i+1}^{T} \delta^{k-t_i-1} \cdot r_k$ . Here  $t_i$  is the timestep in episode *i* where intervention action *a* was given in step  $s_t$ ,  $\delta$  is the discount factor, and  $r_k$  is the reward at episode *i* at time *k*. If *a* is a no-op action then we assign  $R(s_t, a) = 1$ (user performed one contribution in this state). Lastly, transitioning to the terminal state with a no-op action represents a user disengaging from the system and is assigned a reward of zero.

We solve the MDP to compute a target policy  $\pi_M$  for the given representation using value iteration.

To find the optimal policy representation, we perform search optimization over the representation cutoff values  $\{v_1, \ldots, v_n\}$  using the Particle Swarm Optimization (PSO) algorithm (Poli *et al.* 2007). PSO is an evolutionary algorithm for optimizing a problem's solution by iteratively searching over a candidate space with regard to a given measure of quality (in our case the value of a policy). We used parameter values recommended by Pedersen et al. (2010) with a swarm size of 100 particles and a maximum of 40,000 fitness evaluation steps. Stopping was performed if the evaluation steps limit was reached or if fitness did not improve in the last 100 iterations (set empirically).

When run on the training set  $D_{train}$  of past trajectories, the TCI approach converged on a representation that included the following four features related to user activities in a current session: The number of tasks  $(s\_sessionTasks)$ , the number of active seconds in this session  $(s\_sessionTime)$ , the dwell time  $(s\_avgDwell)$  and the disengagement prediction  $(s\_dis\_pred)$ . Figure 1 shows a sample from the extracted best policy for users who engaged in a single session with the system (about 70% of

#	State	Action
1.	31.0 < s_sessionTasks 1017.0 < s_sessionTime 0.55 < s_dis_pred s_avgDwell <= 100.0	"Please Don't Stop Just Yet": when user works quickly (low dwell time) is productive (above average), approaching session average time and is about to leave.
2.	s_sessionTasks <= 31.0 s_sessionTime <= 1017.0 0.55 < s_dis_pred s_avgDwell <= 100.0	"Please Don't Stop Just Yet"": when user works quickly (low dwell time) and is about to leave.
3.	s_sessionTasks <= 31.0 1017.0 < s_sessionTime s_dis_pred <= 0.55 100.0 < s_avgDwell	"Don't need to worry about being right": when user is lagging (made fewer contributions than average, high dwell time) and is approaching average session length.
4.	31.0 < s_sessionTasks s_sessionTime <= 1017.0 s_dis_pred <= 0.55 s_avgDwell <= 100.0	"Thousands of people are taking part in the project every month. Visit Talk": when user works quickly and did significant contribution.
5.	31.0 < s_sessionTasks 1017.0 < s_sessionTime s_dis_pred <= 0.55 100.0 < s_avgDwell	"Thousands of people are taking part in the project every month. Visit Talk": when user is productive (above average) works slowly but not about to leave.

Figure 1: Sample of policy optimized for participants in their first sessions.

the user population). For example, in state 5 (corresponding to the state where the user is productive, works slowly, and is not likely to leave) the system generated the community based message ("Thousands of people are taking part in the project...").

# Step 2: Computing the Value of a Policy

Computing the value of a target policy on the validation set (line 5 in Algorithm 1) is an instance of the *off-policy evaluation problem* (Thomas *et al.* 2015). Specifically, the distribution over states that is induced by the target policy  $\pi_M$  is different than the distribution over states in the randomized training set, induced by the "behavioral" policy (the policy used to create the dataset at hand). A common approach is to use sampling techniques to correct for this discrepancy by assigning higher weights to samples from the target policy that differ from the behavioral policy (Precup 2000). A main advantage of the importance sampling technique is that it is consistent, i.e., it provides a non-biased estimate of the true value of the policy.

The input to the importance sampling step is a behavior policy  $\pi_b$ , a dataset of trajectories  $D_{val}$  and a target policy  $\pi_M$  we want to evaluate. The output is the estimated value of the target policy on the validation data set described in Table 2.

Let  $\pi_M$  be a target policy, and H be a history of m episodes. To apply importance sampling in TCI, we need to define how we compute the likelihood of a target policy on an episode. For any policy  $\pi$  let  $P_{\pi}$  be the induced probability distribution assigned by policy  $\pi$  over all agent actions in action set A. The likelihood of a policy  $\pi$  for a history

 $h_t \in H$  at timestep t is defined as

$$P_{\pi}(a_1, \dots, a_t \mid h_t) = \prod_{j=1}^{\iota} P_{\pi}(a_j \mid s_j)$$
(2)

where  $s_j = M(h_j)$  is the state that corresponds to history  $h_j$  according to representation M.

We use the approach of Precup (2000) and Mandel (2014) to compute the expected value of the target policy for episodes of increasing lengths. We assign higher weights to samples that are less likely according to the behavioral policy but more likely according to the target policy. The expected value of a target policy  $\pi$  on a history H of m episodes of maximal length T given behavioral policy  $\pi_b$  and representation M is

$$EV(\pi_M \mid H) = \sum_{t=1}^{T} \frac{1}{m} \sum_{i=1}^{m} \frac{P_{\pi_M}(a_{i,1}, \dots, a_{i,t} \mid h_{i,t})}{P_{\pi_b}(a_{i,1}, \dots, a_{i,t} \mid h_{i,t})} \quad (3)$$
$$\cdot \delta^{t-1} r_{i,t}$$

Here,  $a_{i,t}$  and  $r_{i,t}$  refer to the agent action and reward taken at episode *i* at time *t*, respectively. In our study, the behavioral policy  $\pi_b$  is stochastic: it assigns a probability distribution over agent actions for each possible state, whereas the target policy  $\pi_M$  is deterministic, it assigns a probability of 1 or 0 to a given action and state pair.

# **Step 3: Policy Correction**

The unbiased nature of offline policy evaluation based on importance sampling does not guarantee that value estimates are correct. Due to the sparsity in historical data, value estimates for a given policy can be noisy (Jiang and Li 2015). To analyze the behavior of importance sampling in the domain, we generated a simulator based on data collected from Galaxy Zoo.

The simulator learned distributions representing user activity and user response to interventions using the random intervention dataset. The goal for creating the simulator was having an experimental domain where we could compute the ground truth value of any policy, and thus observe the errors in the value estimates of offline policy evaluation.

We computed the absolute error between the importance sampling estimator of the value of a target policy, and the actual value of the policy once executed in the simulation. Figure 2 plots the error for different representations (y-axis) given the trajectory support, which is the likelihood similarity between a target policy and behavioral policy used to generate the simulation (x-axis). We observe high variance in the errors generated by the importance sampling estimator. We also note that the lower error values are not necessarily for the highest supported trajectories and that there are high value estimates (darker points) which have high support and suffer from high error. This means that our offline optimization process may yield policies that may not be optimal when applied to Galaxy Zoo in real time.

A non-optimal target policy will include suboptimal actions in some states. Namely, for state  $s_t$  and action  $\pi_M(s_t)$ , there exists an agent action  $a \neq \pi_M(s_t)$  which is "better"

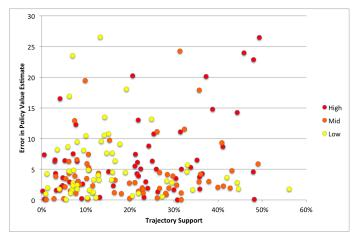


Figure 2: Trajectory support vs. error in importance sampling estimator. Colors represent magnitude of the estimated policy value.

#	State	Action
1.	31.0 < s_sessionTasks 1017.0 < s_sessionTime 0.55 < s_dis_pred s_avgDwell <= 100.0	"Thousands of people are taking part in the project every month. Visit Talk"; when user works quickly (low dwell time) is productive (above average), approaching session average time and is about to leave.
5.	31.0 < s_sessionTasks 1017.0 < s_sessionTime s_dis_pred <= 0.55 100.0 < s_avgDwell	"Don't need to worry about being right": when user is productive (above average) works slowly but not about to leave.

Figure 3: Sample from corrected policy for first session participants.

than  $\pi_M(s_t)$ . One approach to find a "better" action is to let a group of domain experts (e.g., Galaxy Zoo administrators) review the target policy and suggest corrections where needed based on their domain expertise. The problem with this approach is that it can be costly to involve human expertise, and consistency across experts in not guaranteed.

An alternative approach is to compare the value of actions assigned by the target policy for a given state to alternative intervention actions at that state using statistics from data. Given that we only interrupt once per session, the value that is associated with the optimal action for each state  $s_t$  is

$$EV^*(s_t) = max \{ \underset{a \in A \setminus \{\text{no-op}\}}{\arg \max} R(s_t, a),$$
$$\sum_{t+1} T(s_t, \text{no-op}, s_{t+1}) \cdot EV^*(s_{t+1}) \}$$
(4)

where A denotes all of the agent actions (interventions and no-op) and  $R(s_t, a)$  is defined in Equation 1. Equation 4 is a backward induction rule. The optimal return is the maximal value of intervening at state  $s_t$  or continuing over the transitions and values of succeeding steps.

This insight leads to a procedure for correcting a target policy  $\pi_M$ . We first show how to compute the value  $EV[s_t, \pi_M(s_t) \mid H]$  of a target policy  $\pi_M$  for a given state  $s_t$  and a set of trajectories H. Let m denotes all of the episodes that match the state-action pair  $(s_t, \pi_M(s_t))$  in H.

$$EV(s_t, \pi_M(s_t) \mid H) = \frac{1}{m} \sum_{i=1}^m R_i$$
 (5)

Here  $R_i = \sum_{k=t_i+1}^{T} \delta^{k-t_i-1} \cdot r_k$  as in Equation 1,  $t_i$  is the timestep in episode *i* where intervention action  $\pi_M(s_t)$  was given in step  $s_t$  and  $r_k$  is the reward at episode *i* at time *k*.

We should thus replace  $\pi(s_t)$  with an alternative agent action  $a \neq \pi(s_t)$  if  $EV[s_t, a \mid H] > EV[s_t, \pi_M(s_t) \mid H]$ . The next question to ask is how to consider a no-op action in the set of alternatives at state  $s_t$ . To this end we define a special no-op\* action that does not intervene from state  $s_t$  onwards until the end of the session. The value  $EV[s_t, \text{no-op}^* \mid H]$  is a lower bound for choosing no-op in  $s_t$  and possibly intervening in the future. Thus, if  $EV[s_t, \text{no-op}^* \mid H] > EV[s_t, \pi_M(s_t) \mid H]$ , then this means  $EV[s_t, \text{no-op} \mid H] > EV[s_t, \pi_M(s_t) \mid H]$ , and we can replace  $\pi_M(s_t)$  with no-op. We thus consider an alternative set  $\hat{A}$  of agent actions that include all intervention actions as well as the special no-op\* action.

This process is described in Algorithm 2. The input to the correction process is a target policy  $\pi_M$ , the test set trajectories of Table 2 and the set of agent actions  $\hat{A}$ . The output of this process is a corrected policy which may replace intervention actions in given states with other intervention actions or with a no-op action. We implemented the correction

1	Algorithm 2: Policy Correction for Intervention Policy			
	<b>Data:</b> Target policy $\pi_M$ , trajectories $D_{test}$ , intervention			
	actions $\hat{A}$ .			
	<b>Result:</b> Corrected deterministic target policy $\pi_M^*$			
	forall $s_t \in S$ do			
2	$  \  \  \  \  \  \  \  \  \  \  \  \  \$			
3	return $\pi_M^*$			

approach on the target policy computed in Steps 1 and 2 of Algorithm 1. Figure 3 shows a sample from the corrected policy for first session users. We highlight the changed actions (in red) proposed by this correction step. For example, in state 5, the system corrected the intervention from the community based message ("Thousands of people are taking part in the project every month...") to the anxiety based one ("you don't need to worry about being right").

We note that (1) when the no-op\* bound is loose, we may fail to correct a policy when the utility of the current action is lower than the utility of no-op but is higher than no-op\*; and (2) relaxing the assumption of one intervention per session will not affect steps 1 and 2 of the TCI approach but will require an adaptation of step 3.

#### **Empirical Studies**

We conducted two separate studies to evaluate the effect of the TCI approach. Both studies were based on interventions that were performed in real time in the Galaxy Zoo domain.

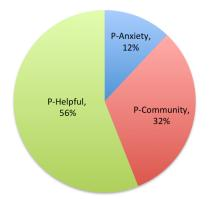


Figure 4: Optimized-policy: Intervention messages frequency.

In all studies, the discount factor  $\delta$  was set to 0.95 (determined empirically). The running time of computing the TCI optimized policy for the dataset in Table 2 on a Mac Book Air 1.7 GHz Intel Core i7, 8GB 1600 MHz DDR3 was 210.84 minutes.

Influence of Optimized Approach In the first experiment, we compared the effects of our optimized approach to alternative intervention policies, including the approach of Segal et al. (2016) which represents the state of the art. The study was run between May 8 and June 21, 2017 and included a total of 3,383 users. All users logging on to the system during this period of time were randomly divided among the following cohorts: (1) Users receiving messages according to the TCI optimal intervention strategy (Optimized-Policy-Corrected Group); (2) Users receiving a helpful intervention message when they are predicted to disengage (Myopic-Policy Group). This is the policy suggested by Segal et al. (2016) (3) Users receiving intervention messages according to a random policy (Random-Intervention Group). (4) Users receiving no intervention (Control Group). Each of the cohorts included 864 participants, except the Myopic group which included 865 participants. In total, 3,755 interventions were generated for all of the intervention cohorts. We computed the expected number of interventions for each condition and ensured that the number of generated interventions for each cohort was the same.

Figure 4 shows the distribution over the intervention actions generated by the TCI policy. As shown by the figure, the most common message-type generated by the TCI approach was the helpful message (56%), followed by the community message type (32%) and anxiety message type (12%).

A natural question to ask is whether optimizing intervention decisions based on the TCI approach was beneficial. Figure 5 compares the average contribution rates for users in the three cohorts. We required that 1) for all cohorts, users received at least one intervention message, and 2) in the optimized-policy corrected cohort, users received at least one intervention message of the anxiety- or community-type message (different than the helpful-type message used by the Segal et al. (2016) baseline). As can be seen in the fig-

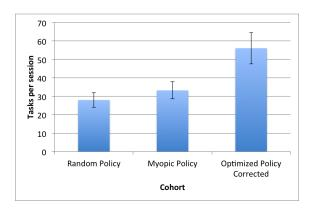


Figure 5: Comparison of contributions in different cohorts.

ure, the users in the Optimized-Policy-Corrected group generated 69% more contributions than users in the Myopic-Policy group (p < 0.05, ANOVA). Users in both of these groups made more contributions than those in the randomintervention group and in the control group (the control group performance was not significantly different than that of the random group and is not shown in the figure).

A potential explanation of the additional influence of the community and anxiety messages is that they resonate with participants' needs and fears at the right time during their engagement with the system (Segal *et al.* 2015). Nonetheless, without controlling the timing of the intervention based on predictions of forthcoming disengagement and additional factors, these messages are not effective, as demonstrated by the Random condition.

**Effect of Correction Step** We now report on a study of the effect of the correction step, in isolation, on the performance of our approach. To this end we conducted a separate experiment for comparing between the target policy obtained in Step 2 of the TCI process with the corrected policy obtained in the final Step 3. The study was run between June 22 and August 10, 2017. Users logging on to the system during this time period were randomly divided between two cohorts: Users receiving the TCI intervention policy after policy correction (916 users) and before correction (917 users).

Figure 6 shows the contribution rates of users with 1 session (the majority of users and where the policy correction step performed most of the corrections) which received an intervention for the different cohorts. As shown in the figure, the average contribution rate for users in the Optimized-Policy-Corrected group was significantly higher than that of users in the Optimized-Policy-Uncorrected group (p < 0.05, t-test). This result demonstrates the crucial effect of the correction step on users' contribution rates.

#### **Discussion and Conclusion**

We have provided a new computational method called TCI for increasing engagement in volunteer based crowdsourcing. The input to the TCI approach includes a domain description and a set of history trajectories of random inter-

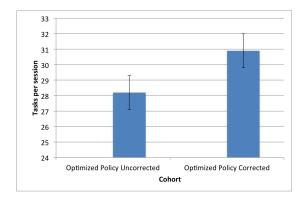


Figure 6: Comparison of contributions in uncorrected and corrected conditions.

vention trials. TCI iteratively searches for the optimal intervention policy for the domain by combining model-based reinforcement learning with off-line policy methods. The policy is then corrected, leveraging the constraint of allowing only a single interruption per session. The need to minimize costs of interventions and of the use of single interventions per session extends to other domains (e.g., e-learning, mobile health). We tested our approach in a live experiment in the Galaxy Zoo domain, a large-scale citizen science platform where users classify celestial galaxies. We demonstrated that our approach significantly outperforms a stateof-the art baseline.

We mention several limitations to our approach and subsequent suggestions for future work. First, TCI relies on a set of random intervention trials for training the MDP and evaluating and correcting candidate policies off-line. In many time critical domains (e.g., citizen science, healthcare), the cost of performing random intervention trials may be unacceptable. Other approaches for providing trajectory histories can use simulations or domain experts. The data collection step can also leverage active research on finding the minimal number of random interventions required to reach statistically significant effects in intervention design for healthcare applications (Klasnja et al. 2015). We hope to see similar models developed for crowdsourcing domains. Second, we noted that there were lower average contribution rates in the correction step experiment compared to the first experiment. We attribute this to the summer period in the northern hemisphere, which highlights challenges around changing domain dynamics. The dynamics of participation and engagement in the Galaxy Zoo domain (e.g., changes in contribution distributions across the year) makes it an interesting experiment platform for future studies. Third, while the TCI approach had a significant positive influence on the behavior of thousands of users in Galaxy Zoo, it still needs to be extended and tested in other domains. We are working on such an extension to the e-learning domain.

We are excited about opportunities to leverage offline policy optimization to enhance engagement in citizen science and other volunteer-centric online applications. Beyond these applications, the methods can be valuable in other kinds of engagement challenges, such as in educational systems, where interventions, for both motivation and for assisting with inferred conceptual challenges, may enhance learning experiences and efficacies. Before concluding, we note the need to be vigilant about potential societal challenges rising with uses of methods that seek to optimize engagement of people when it comes to goals of financial or political gain.

#### Acknowledgments

This work was supported in part by the SOCIAM grant, funded by the UK Engineering and Physical Sciences Research Council (EPSRC) under grant number EP/J017728/1. We thank Alex Bowyer for building the intervention API for Galaxy Zoo.

#### References

Ashton Anderson, Daniel Huttenlocher, Jon Kleinberg, and Jure Leskovec. Discovering value from community activity on focused question answering sites: a case study of stack overflow. In *Proceedings of the 18th ACM SIGKDD international conference on Knowledge discovery and data mining*, pages 850–858. ACM, 2012.

Ashton Anderson, Daniel Huttenlocher, Jon Kleinberg, and Jure Leskovec. Steering user behavior with badges. In *Proceedings of the 22nd International Conference on World Wide Web*, pages 95–106, 2013.

Ashton Anderson, Daniel Huttenlocher, Jon Kleinberg, and Jure Leskovec. Engaging with massive online courses. In *Proceedings of the 23rd International Conference on World Wide Web*, pages 687–698. ACM, 2014.

Amos Azaria, Yonatan Aumann, and Sarit Kraus. Automated agents for reward determination for human work in crowdsourcing applications. *Autonomous Agents and Multi-Agent Systems*, 28(6):934–955, 2014.

Alexandra Eveleigh, Charlene Jennett, Ann Blandford, Philip Brohan, and Anna L Cox. Designing for dabblers and deterring drop-outs in citizen science. In *Proceedings* of the 32nd Annual ACM Conference on Human Factors in Computing Systems, pages 2985–2994. ACM, 2014.

Eric Horvitz and Johnson Apacible. Learning and reasoning about interruption. In *Proceedings of the 5th International Conference on Multimodal Interfaces*, pages 20–27. ACM, 2003.

Eric Horvitz, Andy Jacobs, and David Hovel. Attentionsensitive alerting. In *Proceedings of the Fifteenth conference on Uncertainty in artificial intelligence*, pages 305– 313. Morgan Kaufmann Publishers Inc., 1999.

Corey Jackson, Carsten Østerlund, Kevin Crowston, Gabriel Mugar, and KD Hassman. Motivations for sustained participation in citizen science: Case studies on the role of talk. In 17th ACM Conference on Computer Supported Cooperative Work & Social Computing, 2014.

Nan Jiang and Lihong Li. Doubly robust off-policy value evaluation for reinforcement learning. *arXiv preprint arXiv:1511.03722*, 2015.

Firas Khatib, Frank DiMaio, Seth Cooper, Maciej Kazmierczyk, Miroslaw Gilski, Szymon Krzywda, Helena Zabranska, Iva Pichova, James Thompson, Zoran Popović, et al. Crystal structure of a monomeric retroviral protease solved by protein folding game players. *Nature structural & molecular biology*, 18(10):1175–1177, 2011.

Predrag Klasnja, Eric B Hekler, Saul Shiffman, Audrey Boruvka, Daniel Almirall, Ambuj Tewari, and Susan A Murphy. Microrandomized trials: An experimental design for developing just-in-time adaptive interventions. *Health Psychology*, 34(S):1220, 2015.

Bo Liu, Sridhar Mahadevan, and Ji Liu. Regularized offpolicy td-learning. In *Advances in Neural Information Processing Systems*, pages 836–844, 2012.

Travis Mandel, Yun-En Liu, Sergey Levine, Emma Brunskill, and Zoran Popovic. Offline policy evaluation across representations with applications to educational games. In *Proceedings of the 2014 international conference on Autonomous Agents and Multi-Agent Systems*, pages 1077– 1084. International Foundation for Autonomous Agents and Multiagent Systems, 2014.

Travis Mandel, Yun-En Liu, Emma Brunskill, and Zoran Popovic. Offline evaluation of online reinforcement learning algorithms. In *AAAI*, pages 1926–1933, 2016.

Andrew Mao, Ece Kamar, and Eric Horvitz. Why stop now? predicting worker engagement in online crowdsourcing. In *First AAAI Conference on Human Computation and Crowdsourcing*, 2013.

George E Monahan. State of the arta survey of partially observable markov decision processes: theory, models, and algorithms. *Management Science*, 28(1):1–16, 1982.

Magnus Erik Hvass Pedersen. Good parameters for particle swarm optimization. *Hvass Lab., Copenhagen, Denmark, Tech. Rep. HL1001*, 2010.

Leonid Peshkin and Christian R Shelton. Learning from scarce experience. *arXiv preprint cs/0204043*, 2002.

Goran Peskir and Albert Shiryaev. *Optimal stopping and free-boundary problems*. Springer, 2006.

Riccardo Poli, James Kennedy, and Tim Blackwell. Particle swarm optimization. *Swarm intelligence*, 1(1):33–57, 2007.

Doina Precup. Eligibility traces for off-policy policy evaluation. *Computer Science Department Faculty Publication Series*, page 80, 2000.

Jennifer Preece and Ben Shneiderman. The reader-to-leader framework: Motivating technology-mediated social participation. *AIS Transactions on Human-Computer Interaction*, 1(1):13–32, 2009.

Ariel Rosenfeld and Sarit Kraus. Strategical argumentative agent for human persuasion. In *European Conference on Artificial Intelligence*, 2016.

Avi Segal, Ya'akov Kobi Gal, Robert J Simpson, Victoria Victoria Homsy, Mark Hartswood, Kevin R Page, and Marina Jirotka. Improving productivity in citizen science through controlled intervention. In *Proceedings of the 24th International Conference on World Wide Web*, pages 331– 337. ACM, 2015. Avi Segal, Kobi Gal, Ece Kamar, Eric Horvitz, Alex Bowyer, and Grant Miller. Intervention strategies for increasing engagement in crowdsourcing: Platform, predictions, and experiments. In *Proceedings of International Joint Conference on Artificial Intelligence, IJCAI*, 2016.

Tammar Shrot, Avi Rosenfeld, and Sarit Kraus. Leveraging users for efficient interruption management in agent-user systems. In *Proceedings of the 2009 IEEE/WIC/ACM International Joint Conference on Web Intelligence and Intelligent Agent Technology-Volume 02*, pages 123–130. IEEE Computer Society, 2009.

Tammar Shrot, Avi Rosenfeld, Jennifer Golbeck, and Sarit Kraus. Crisp: an interruption management algorithm based on collaborative filtering. In *Proceedings of the SIGCHI Conference on Human Factors in Computing Systems*, pages 3035–3044. ACM, 2014.

Robert Simpson, Kevin R Page, and David De Roure. Zooniverse: observing the world's largest citizen science platform. In *Proceedings of the 23rd international conference on world wide web*, pages 1049–1054, 2014.

Brian L Sullivan, Christopher L Wood, Marshall J Iliff, Rick E Bonney, Daniel Fink, and Steve Kelling. ebird: A citizen-based bird observation network in the biological sciences. *Biological Conservation*, 142(10):2282–2292, 2009.

Philip Thomas and Emma Brunskill. Data-efficient offpolicy policy evaluation for reinforcement learning. In *International Conference on Machine Learning*, pages 2139– 2148, 2016.

Philip S Thomas, Georgios Theocharous, and Mohammad Ghavamzadeh. High-confidence off-policy evaluation. In *AAAI*, pages 3000–3006, 2015.

Lav R Varshney. Participation in crowd systems. In *Commu*nication, Control, and Computing (Allerton), 2012 50th Annual Allerton Conference on, pages 996–1001. IEEE, 2012.